BOARD OF SUPERVISORS MEETING

SPECIAL SESSION

AUGUST 9, 2024

# OFFICIAL CANVASS OF JULY 30, 2024 PRIMARY ELECTION (PE)





#### PRIMARY ELECTIONS: CANDIDATES, RULES, AND DATES

Primary Election Date moved in 2024

Candidate filings
 March – April 2024

City and Town ballot measures and candidacy coordination

Providing voter access

	<b>■</b> Prin	nary Elec	ection =	
Monday July <b>1</b>	Wednesday July <b>3</b>	Friday July <b>19</b>	Friday July <b>26</b>	Tuesday July <b>30</b>
Last day to register to vote	Early voting begins and early ballots mailed	Last day to request an early ballot by mail	Last day to vote early in person	ELECTION DAY Vote 6 am to 7 pm

1 1 <u>1</u> 1 1	litical arty	Open or Closed Primary Election (PE)	What ballot can an Independent request?	What ballot can a LBT voter vote?	What ballot can a GRN voter vote?	What ballot can a NOL voter vote?
	DEM	Open	Yes	No	No	No
	REP	Open	Yes	No	No	No
*	LBT	Closed	No	Yes	No	No
2.5	GRN	Closed	No	No	Yes	No
	NOL	<b>None</b> (*Refer to footnote)	N/A	N/A	N/A	N/A

JULY 30, 2024 PRIMARY ELECTION

VOTER PARTICIPATION BY POLITICAL PARTY REGISTRATION

### OFFICIAL RESULTS 2024 PRIMARY ELECTION VOTES CAST 84,351 31.22%

#### Registered Voters

Democrats: 33,050 Republicans: 22,397 Libertarian: 700 Green: 154 No Labels: 648 Non-Partisan: 27,402

**26,335** Total Ballots Cast

Democrats: 15,210 Republicans: 10,951 Libertarian: 50 Green: 30 No Labels: 22 Non-Partisan: 72

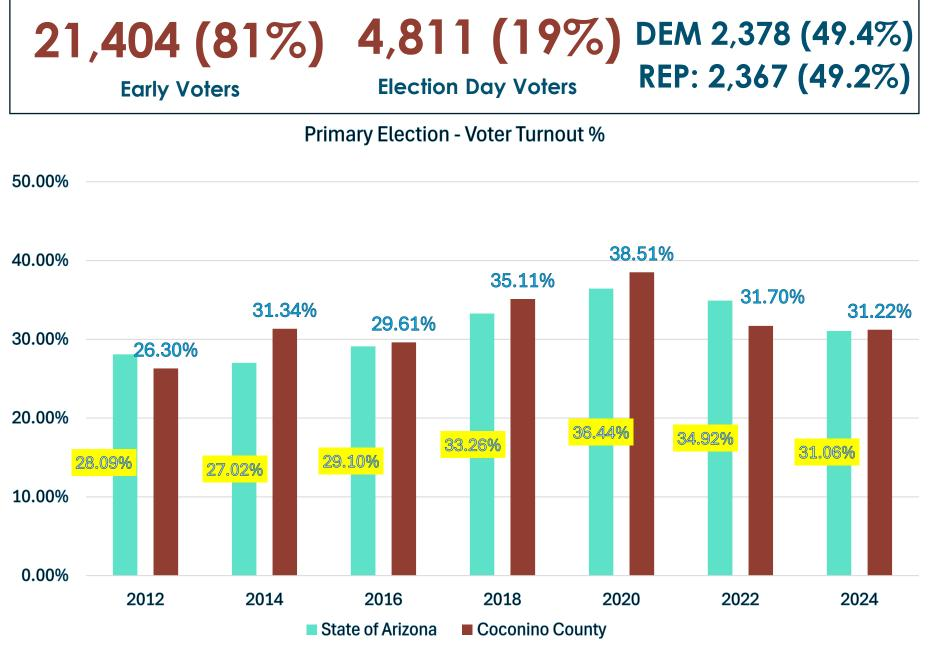
#### TotalTurnout

Democrats: 46.02% Republicans: 48.89% Libertarians: 7.14% Green: 19.48% No Labels: 3.4% Non-Partisan: 0.26%

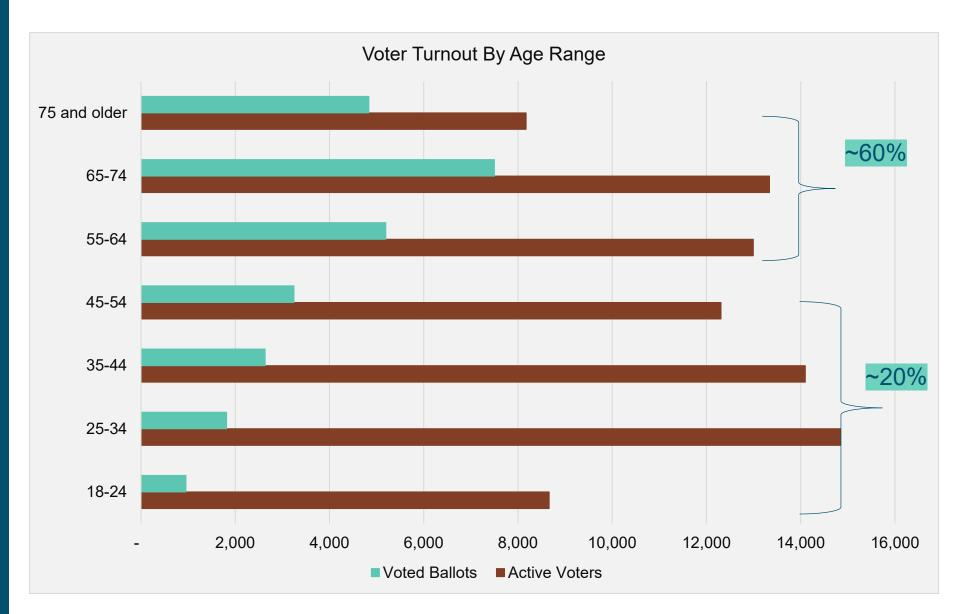
**226** Provisional Voters **Counted: 120**  PRIMARY ELECTION VOTER TURNOUT

8

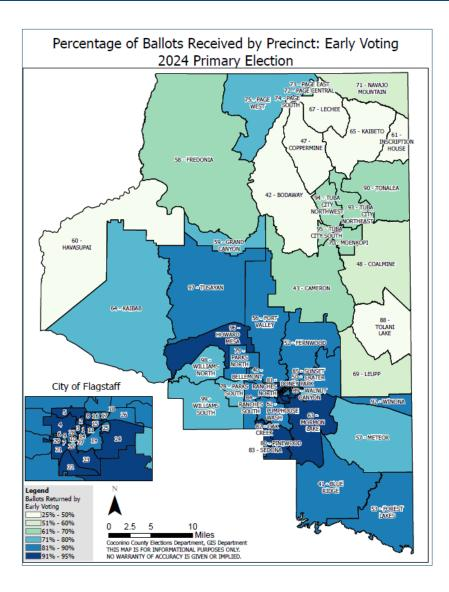
## HISTORICAL DATA

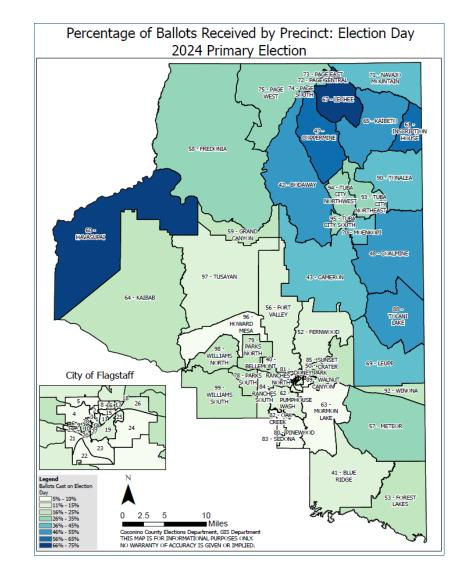


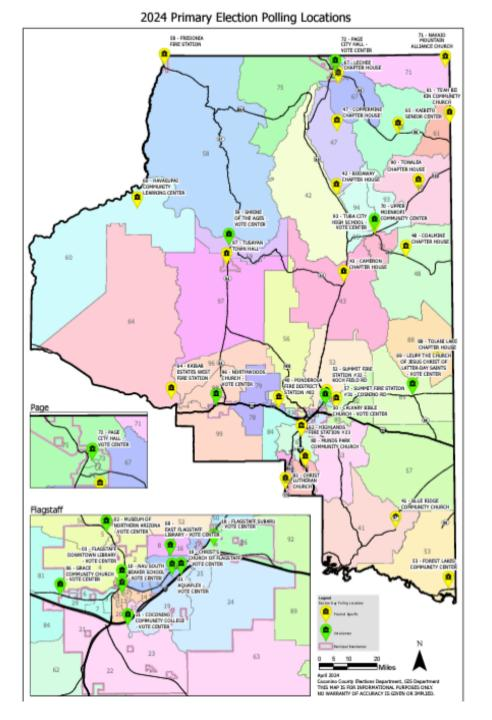
PRIMARY ELECTION VOTER TURNOUT BY AGE GROUP



### VOTING METHODS BY PRECINCTS







### VOTE CENTERS AND POLLING PLACES

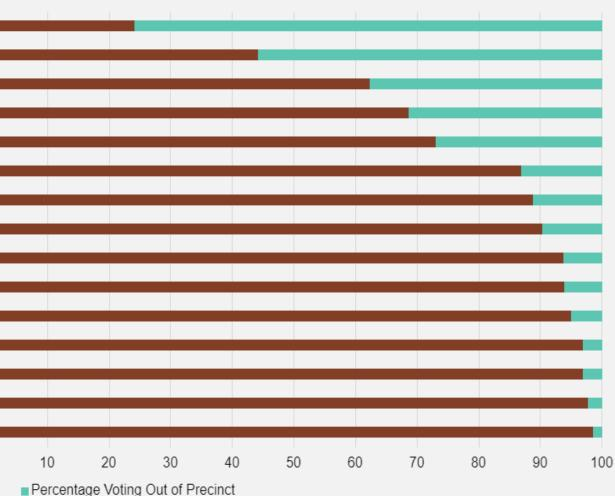
- Polling places opening on time
  - First Voter Tuba City Vote Center at 6:00 AM
  - Last Voter Flagstaff Subaru Vote Center at 7:02 PM
- Connectivity at all voting locations
- Average wait time of less than one minute

## **VOTE CENTERS PERFORMANCE**

#### Vote Centers: In-Precinct Voters vs Out of Precinct Voters

03 - FLAGSTAFF DOWNTOWN LIBRARY - VOTE CENTER 10 - NAU SOUTH BEAVER SCHOOL - VOTE CENTER 18 - FLAGSTAFF SUBARU - VOTE CENTER 08 - EAST FLAGSTAFF LIBRARY - VOTE CENTER 01 - AQUAPLEX - VOTE CENTER 21 - COCONINO COMMUNITY COLLEGE - VOTE CENTER 50 - CALVARY BIBLE CHURCH - VOTE CENTER 06 - GRACE COMMUNITY CHURCH - VOTE CENTER 19 - CHRIST'S CHURCH OF FLAGSTAFF - VOTE CENTER 93 - TUBA CITY HIGH SCHOOL - VOTE CENTER 72 - PAGE CITY HALL - VOTE CENTER 96 - NORTHWOODS CHURCH - VOTE CENTER 59 - SHRINE OF THE AGES - VOTE CENTER 69 - LEUPP THE CHURCH OF JESUS CHRIST OF LATTER DAY SAINTS - VOTE CENTER 02 - MUSEUM OF NORTHERN ARIZONA - VOTE CENTER 0

Percentage Voting In Precinct



### Accessible Voting Equipment Data



100%				
90%	╶┨┨┨┨┨┨┫┫╝╗			
80%	╶┨┨┨┨┨┨┨┨┨┨┨┨┨			
70%				
60%				
50%				
40%		▎▋▋▋▋▋▋▋▋▋▋▋₿₿₿₿₿₿₿₿₿₿ <mark>₿</mark> ▋		
30%				
20%				
10%	╶╂╂╂╂╂╂╂╂╂╂╂╂╂╂╂╂╂			
0%				
	<ul> <li>08 - EAST FLAGSTAFF LIBRARY - VOTE CENTER</li> <li>40 - PONDEROSA FIRE DISTRICT STATION #82</li> <li>40 - PONDEROSA FIRE DISTRICT STATION #82</li> <li>50 - CALVARY BIBLE CHURCH - VOTE CENTER</li> <li>72 - PAGE CITY HALL - VOTE CENTER</li> <li>72 - MUSEUM OF NORTHERN ARIZONA - VOTE CENTER</li> <li>62 - HIGHLANDS FIRE STATION #23</li> <li>06 - GRACE COMMUNITY CHURCH - VOTE CENTER</li> <li>82 - CHRIST LUTHERAN CHURCH</li> <li>41 - BLUE RIDGE COMMUNITY CHURCH</li> <li>21 - COCONINO COMMUNITY COLLEGE - VOTE CENTER</li> <li>59 - SHRINE OF THE AGES - VOTE CENTER</li> <li>80 - MUNDS PARK COMMUNITY CHURCH</li> <li>18 - FLAGSTAFF SUBARU - VOTE CENTER</li> <li>52 - SUMMIT FIRE STATION #32 - KOCH FIELD RD</li> <li>61 - TS'AH BII KIN COMMUNITY CHURCH</li> <li>61 - TS'AH BII KIN COMMUNITY CHURCH</li> </ul>	96 69 - LEUPP TH 57 - 93 - 70 70 70 70 70 70 70 70 70 71 70 71 70 60 - HAU		
	Paper Ballot Percentage	ExpressVote Ballot Percentage		

Paper Ballot vs ExpressVote Ballot

9

### **COMMUNICATIONS WITH VOTERS:**



- Spring County Report to Residents
- Sample Ballot to Households with Active Voters
- PSA and Social Media posts
- Harkins Theater Video on Primary Date
- Newspaper/Radio Paid Ads in English/Navajo/Hopi
- Radio/News Interviews
- Press Releases
- Community Educational Events

Your pen, your voice, your vote!

# STAFFING AND TRAINING PLANS



- 38 bi-partisan boards at polling locations
- 338 Election Board Workers
- 77 Election Day Technician from County, City of Flagstaff, NAU







Recruitment

Establishing Conduct Standards Signed Oath of Office

### LOGISTICS PLAN

Deployment, tracking, and auditing of election equipment, ballots, and support materials at all polling locations. Plans in mind with the upcoming November GE.



### LOGISTICS PLAN VIDEO

### TIMELY, ACCURATE AND TRANSPARENT TABULATION

- 1. Tabulation of ballots by three bi-partisan boards -
  - ✓ Completed tabulation of 99.02% of ballots cast by Friday
- 2. Political party hand count audit completed within 24 hours
  - ✓ Accurate with no discrepancies
- 3. Online cameras and observer access



# NEXT Steps:



- Transmit the Canvass to the Secretary of State:
  - Official Canvass Certificate
  - Cumulative Summary Report of Results
  - Statement of Votes Cast
  - Provisional Ballot Report (Recorder's Office)
  - Hand-count Audit Transmittal Letter and Report

#### **Resources:**



#### Elections Staff

- Eslir Musta
- Whitney Juszczak
- Margaret Penado
- Holly Roth
- Stan Pierce
- Lynndel Custodio
- Denise Anderson
- Todd Hare
- Christian Gillwood
- Emily Mullaney
- Damon Marcinko

#### **County Election Center**

Feedback on performance Security and safety coordination Call Center setup Video streaming and cybersecurity

#### Thank you:

Recorder's Office, Sheriff's Office, IT, Emergency Management, Public Works, Facilities Management, TLO Meyer, Deputy CAO Anding, Comms Director Randazzo, Steve Peru

# QUESTIONS AND FEEDBACK



### COCONINO COUNTY ELECTIONS DEPARTMENT

coconino.az.gov/elections <u>elections@coconino.az.gov</u> Phone: (928) 679-7896 X@CoconinoVote